ISUZU

Tier 2

A 121.6 kW turbo-charged 6-cylinder engine



- Environmental performance that meets Tier 2 regulations
- Powerful 121.6 kW output
- Environmentally friendly and economical with low fuel consumption
- Lightweight and compact, with outstanding quiet performance
- Highly rated around the world for reliability and durability






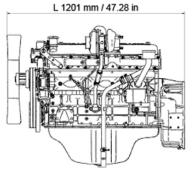
* Image shown may not reflect actual engine configuration.

Engine data for general power specifications

Specifications			
Engine Model		6BG1T	
Engine Characteristics		4-Cycle, Water-Cooled, Vertical In-Line	
Valvetrain Configuration		Over Head Valve	
Type of Aspiration		Turbocharged	
Type of Injection		Direct	
No. of Cylinders		6	
Bore x Stroke		105 x 125 mm	4.13 × 4.92 in
Displacement		6.494 liters	396 cu.in
Overall Dimensions	Length	1201 mm	47.28 in
	Width	694 mm	27.32 in
	Height	949 mm	37.36 in
Dry Weight		466 kg	1027 lb
Rated Output		121.6 / 2200 kW/min ⁻¹	163 / 2200 HP/rpm
Max. Torque		553.6 / 1800 N∙m/min⁻¹	407 / 1800 lb•ft/rpm

* The data on this data sheet are for information purposes only and are not binding values.

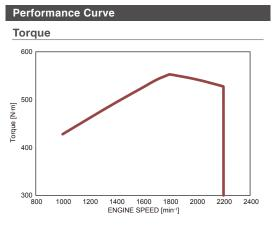




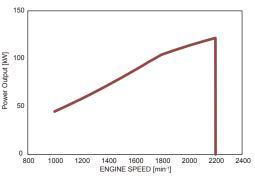
* Appearance diagrams shown may not reflect actual engine configuration. * Final dimensions are dependent on selected options.

Engines Plus Ltd

Unit F The Aquarius Centre, Edison Close, Waterwells Business Park, Quedgeley, Glos, GL2 2FN Tel: + 44 1452 729707. E-mail: sales@enginesplus.co.uk







Fuel Consumption

