# ISUZU

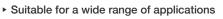
## Tier 2

## A 6HK1X engine achieves power, environmental performance, and economy



- Environmental performance that meets Tier 2 regulations
- Powerful 183.9 kW output
- Environmentally friendly and economical with low fuel consumption
- Lightweight and compact, with outstanding quiet performance
- Highly rated around the world for reliability and durability

Engine data for general power specifications



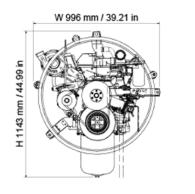
ications Excavator Power

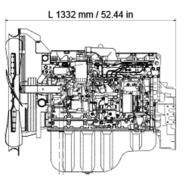


\* Image shown may not reflect actual engine configuration.

#### Specifications Engine Model **6HK1X Engine Characteristics** 4-Cycle, Water-Cooled, Vertical In-Line Valvetrain Configuration Over Head Camshaft Type of Aspiration Turbocharged and Charge Air Cooled Type of Injection Direct No. of Cylinders 6 Bore x Stroke 115 x 125 mm 4.52 x 4.92 in 7.790 liters 475 cu.in Displacement 1332 mm 52.44 in Length **Overall Dimensions** 996 mm 39.21 in Width Height 1143 mm 44.99 in Dry Weight 650 kg 1433 lb 183.9 / 2000 kW/min<sup>-1</sup> 246 / 2000 HP/rpm Rated Output 872.8 / 1700 N·m/min<sup>-1</sup> 644 / 1700 lb.ft/rpm Max. Torque

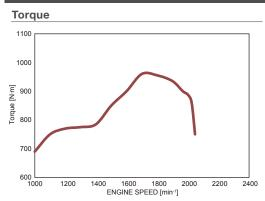
\* The data on this data sheet are for information purposes only and are not binding values.



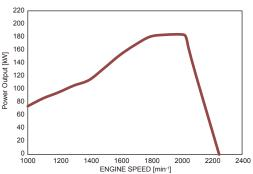


\* Appearance diagrams shown may not reflect actual engine configuration. \* Final dimensions are dependent on selected options.

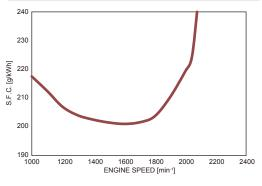
## Performance Curve







### **Fuel Consumption**



\* Performance curves shown are representative.



## **Engines Plus Ltd**

Unit F The Aquarius Centre, Edison Close, Waterwells Business Park, Quedgeley, Glos, GL2 2FN Tel: + 44 1452 729707. E-mail: sales@enginesplus.co.uk